

# Survey Results Aggregate

## TAMU-College Station Student Course Evaluation (End-of-Term) Completed

Spring 2022 - College Station / Student Course Evaluation (End of Term) / Anonymous Survey

Course Assignments: 9113 / Survey Participants: 260275

Schedule: 12/24/2021 to 6/2/2022

Results Available: 6/3/2022



This survey completed on Thursday, June 2, 2022 at 11:59PM.

College:

Liberal Arts

**Department:** 

**CS-Political Science** 

**Course Section:** 

POLS 200 - 902 FOUNDATIONS OF POLS

Course Section Director: A NA

Instructor:

Cheibub Jose

### II Survey Overview / Course Section Results Aggregate



#### In Survey Data / Course Section Results Aggregate

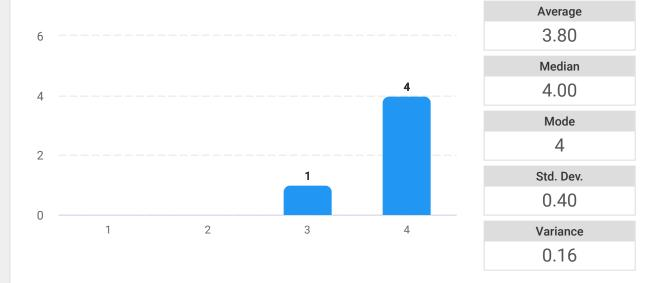
#### TAMU Student Course Evaluation



Begin this course evaluation by reflecting on your own level of engagement and participation in the course. What portion of the class preparation activities (e.g., readings, online modules, videos) and assignments did you complete?

(Multi-Choice, Single Answer)

Value	Value Option	
1	<50%	0
2	50-70%	0
3	71-90%	1
4	>90%	4

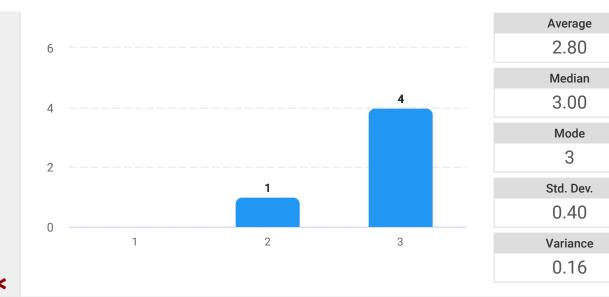


本

Based on what the instructor(s) communicated, and the information provided in the course syllabus, I understood what was expected of me.

(Multi-Choice, Single Answer)

<b>Value</b>	Value Option	
1	No, I did not understand what was expected of me.	0
2	I partially understood what was expected of me.	1
3	Yes, I understood what was expected of me.	4

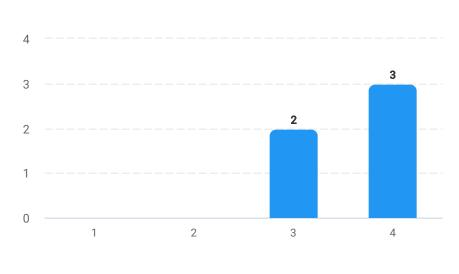


This course helped me learn concepts or skills as stated in course objectives/outcomes.

(Multi-Choice, Single Answer)

Institution Question

Value	Option	Total
1	This course did not help me learn the concepts or skills.	0
2	This course only slightly helped me learn the concepts or skills.	0
3	This course moderately helped me learn the concepts or skills.	2
4	This course definitely helped me learn the concepts or skills.	3



Average	
3.60	
Median	
4.00	
Mode	
4	
Std. Dev.	
0.49	
Variance	
0.24	

\*

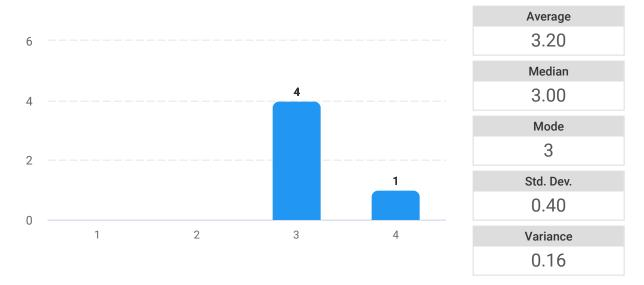
In this course, I engaged in critical thinking and/or problem solving.

(Multi-Choice, Single Answer)

Institution Question

Value Option Total

	Value Option	
1	Never	0
2	Seldom	0
3	Often	4
4	Frequently	1

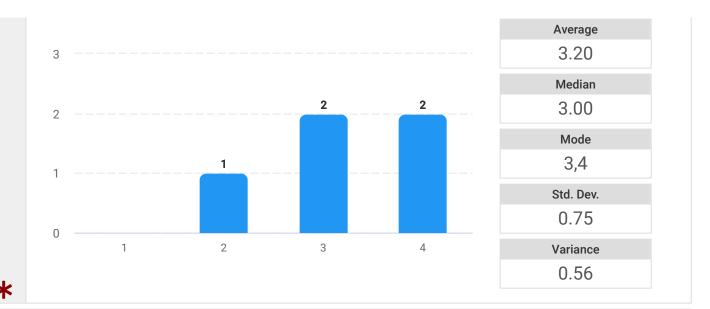


\*

Please rate the organization of this course.

(Multi-Choice, Single Answer)

Value	Value Option	
1	Not at all organized	0
2	Slightly organized	1
3	Moderately organized	2
4	Very well organized	2

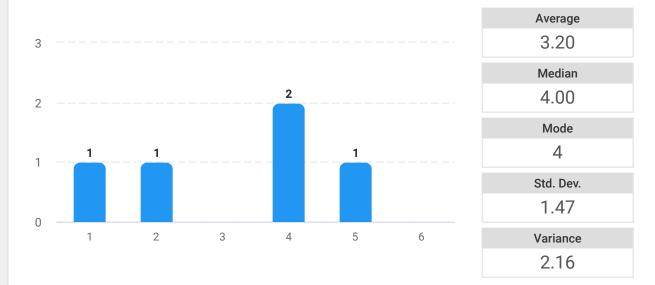


In this course, I learned to critically evaluate diverse ideas and perspectives.

(Multi-Choice, Single Answer)

Institution Question

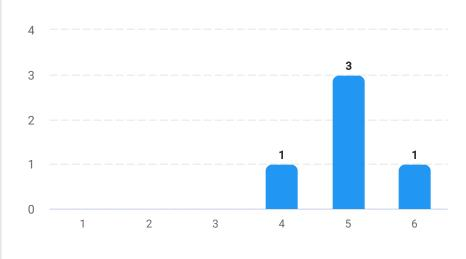
<b>Value</b>	Option	Total
1	Strongly disagree	1
2	Disagree	1
3	Neither agree nor disagree	0
4	Agree	2
5	Strongly agree	1
6	Not Applicable	0



Feedback in this course helped me learn. Please note, feedback can be either **informal** (e.g., in class discussion, chat boards, think-pair-share, office hour discussions, help sessions) or **formal** (e.g., written or clinical assessments, review of exams, peer reviews, clicker questions).

Institution Question

Value	Option	Total
1	No feedback was provided.	0
2	Feedback provided was not at all helpful.	0
3	Feedback provided was only slightly helpful.	0
4	Feedback provided was moderately helpful.	1
5	Feedback provided was very helpful.	3
6	Feedback provided was extremely helpful.	1



Average
5.00
Median
5.00
Mode
5
Std. Dev.
0.63
Variance
0.40

\*

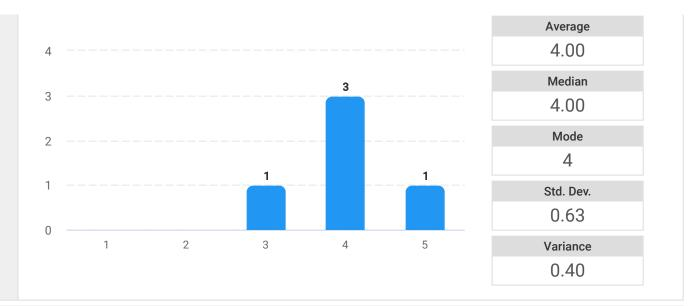
The instructor fostered an effective learning environment.

(Instructor Multi-Choice)

Institution Question

Murat Abus Teaching Assistant

Value	Value Option	
1	Strongly disagree	0
2	Disagree	0
3	Neither agree nor disagree	1
4	Agree	3
5	Strongly agree	1



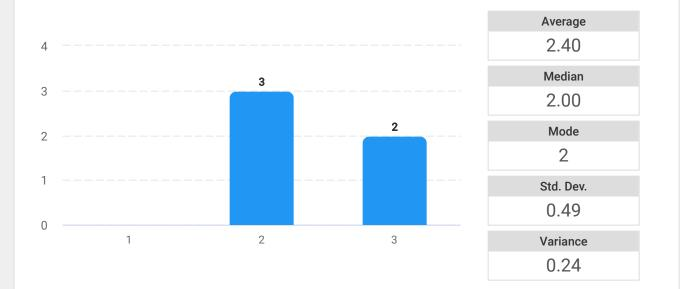
The instructor's teaching methods contributed to my learning.

(Instructor Multi-Choice)

Institution Question

Murat Abus Teaching Assistant

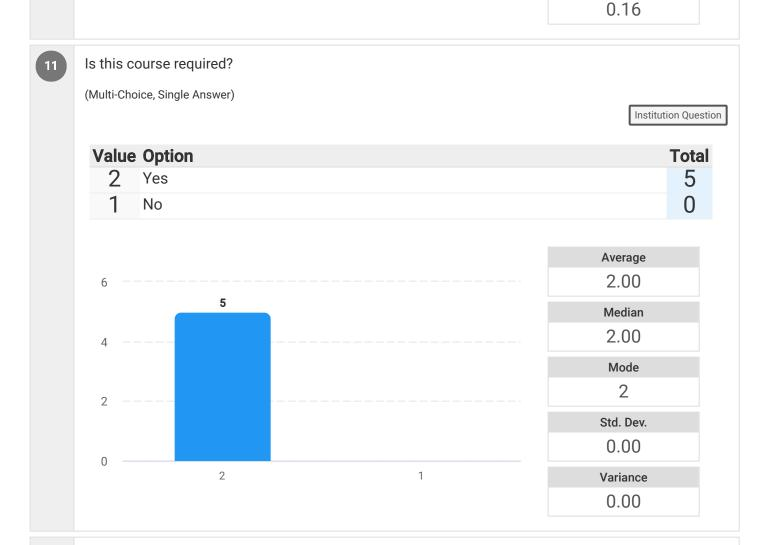
Value	e Option	Total
1	Did not contribute	0
2	Contributed a little	3
3	Contributed a lot	2



The instructor encouraged students to take responsibility for their own learning.

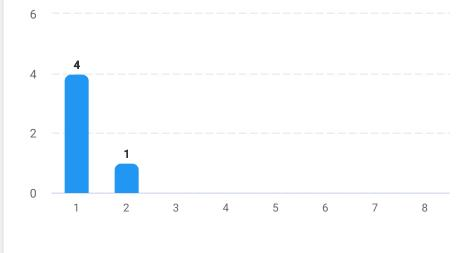
(Instructor Multi-Choice)

Murat Abus Teaching Assistant **Value Option Total** 0 Did not encourage Sometimes encouraged 4 Frequently encouraged Average 2.80 Median 3.00 Mode 3 1 Std. Dev. 0.40 Variance



(Multi-Choice, Single Answer)

Value	Option	Total
1	A	4
2	В	1
3	C	0
4	D	0
5	F	0
6	I	0
7	S	0
8	U	0



Average
1.20
Median
1.00
Mode
1
Std. Dev.
0.40
Variance
0.16